2021 Economic Outlook: West Michigan

A presentation to Kalamazoo Rotary

Kathleen Bolter, PhD W.E. Upjohn Institute for Employment Research

March 8, 2021



W.E. Upjohn Institute for Employment Research

The Institute is an activity of the W.E. Upjohn Unemployment Trustee Corporation, which was established in 1932 to administer a fund set aside by Dr. W.E. Upjohn, founder of the Upjohn Company.

MISSION:

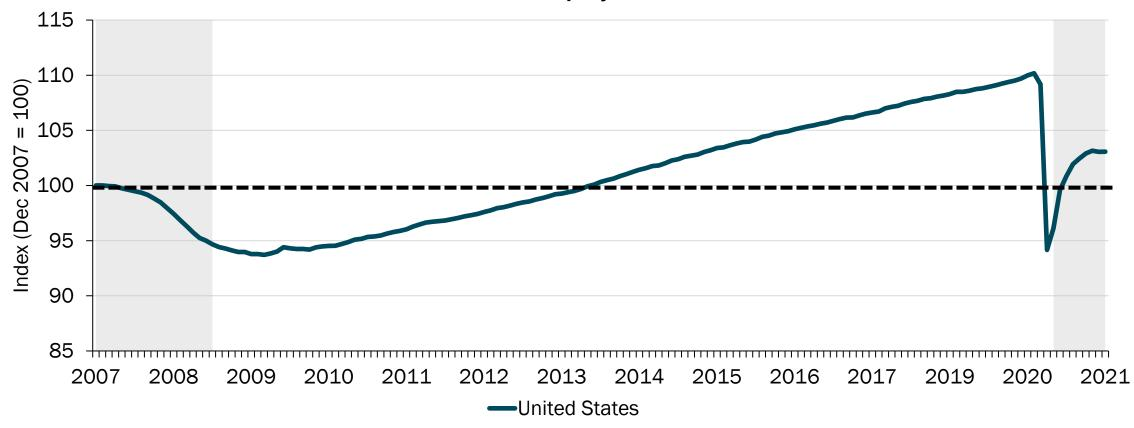
The W.E. Upjohn Institute for Employment Research is a private, nonprofit, nonpartisan, independent research organization devoted to investigating the causes and effects of unemployment, to identifying feasible methods of insuring against unemployment, and to devising ways and means of alleviating the distress and hardship caused by unemployment.



National Economy

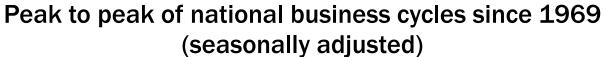
Employment is higher than December 2007, but not fully recovered

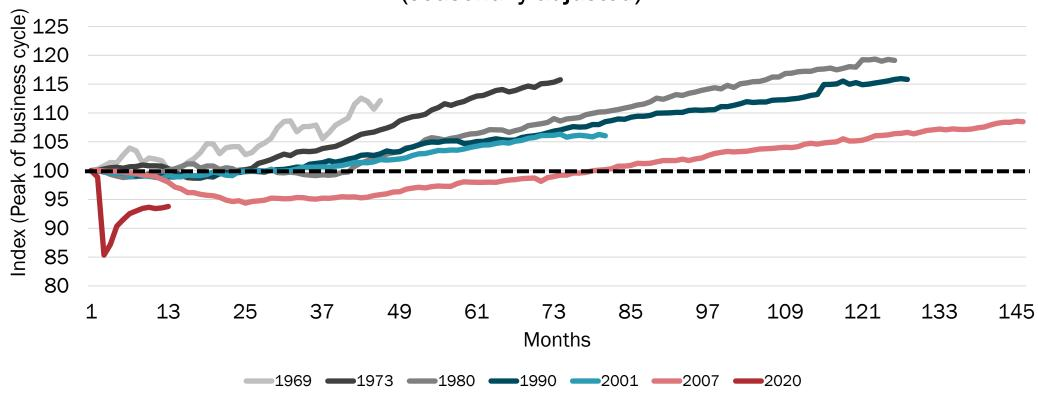






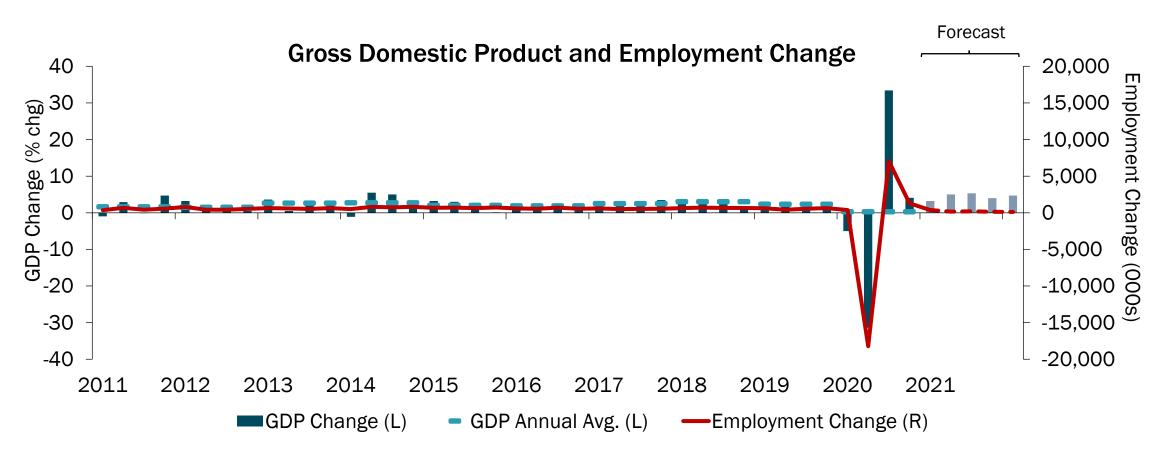
Employment growth has been slow in recent recessions







GDP growth is projected to remain solid, although employment growth is forecast to be slowing





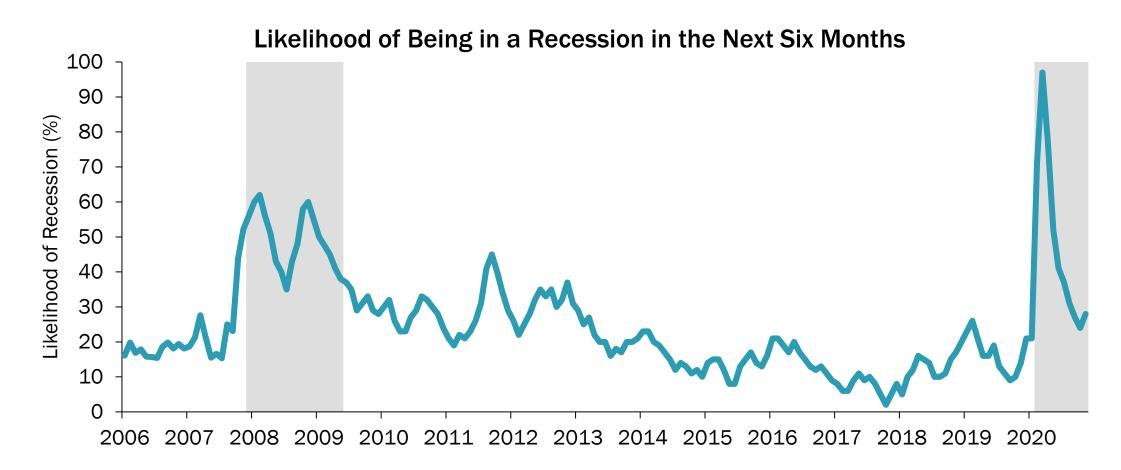
University of Michigan/RSQE February* national forecast: Note that these estimates are annualized

	2020	2021 (Forecast)	2022 (Forecast)
GDP	-3.5%	7.1%	6.1%
Employment	-5.9%	2.4%	3.6%
Light Vehicle Sales (Millions)	14.4	16.5	16.8
Unemployment Rate	8.1%	5.8%	4.8%
Housing Starts (Millions)	1.40	1.61	1.66
CPI/Inflation	1.2%	2.3%	2.1%





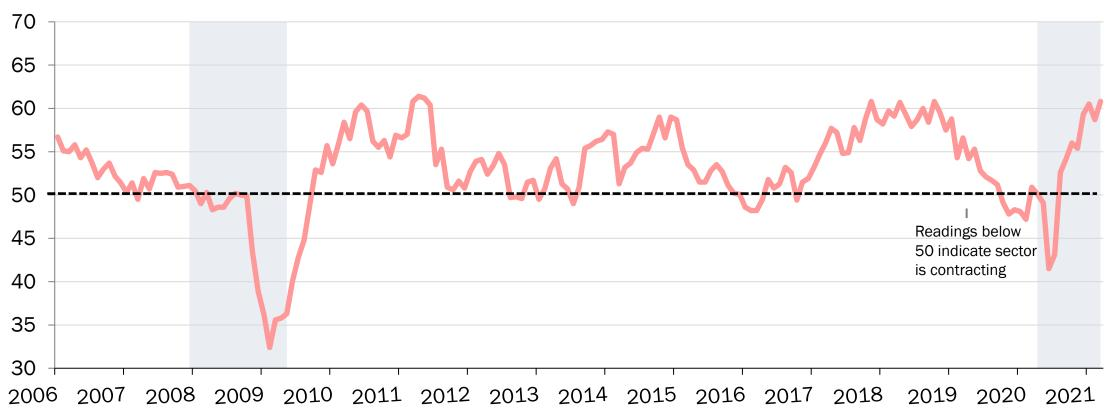
Moody's predictions of a recession are trending downward: 28% in December





National PMI stood at 60.8% in February, indicating that the manufacturing sector is expanding

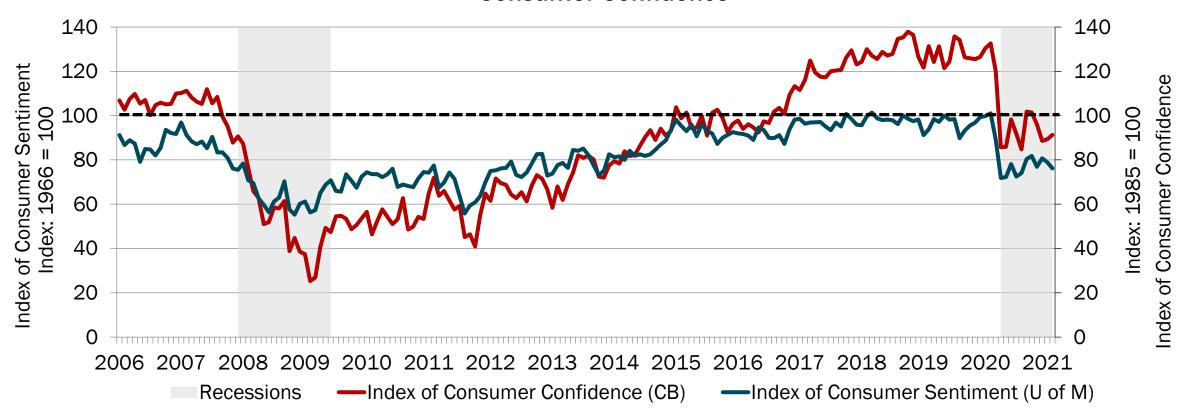
Purchasing Managers Index - National





Consumer confidence and sentiment are bouncing around after falling precipitously between February and April







Michigan Economy

University of Michigan RSQE current* state forecast

	2020	2021 (Forecast)	2022 (Forecast)
Employment Change (thousands)	-350.75 (-7.4%)	172.6 (+3.9%)	88.3 (+1.9%)
Manufacturing Employment Change (thousands)	-67.0 (-10.7%)	23.74 (+4.2%)	19.49 (+3.3%)
Unemployment Rate	9.8%	6.8%	5.2%
Labor Force Participation Rate	60.3%	61.2%	60.6%

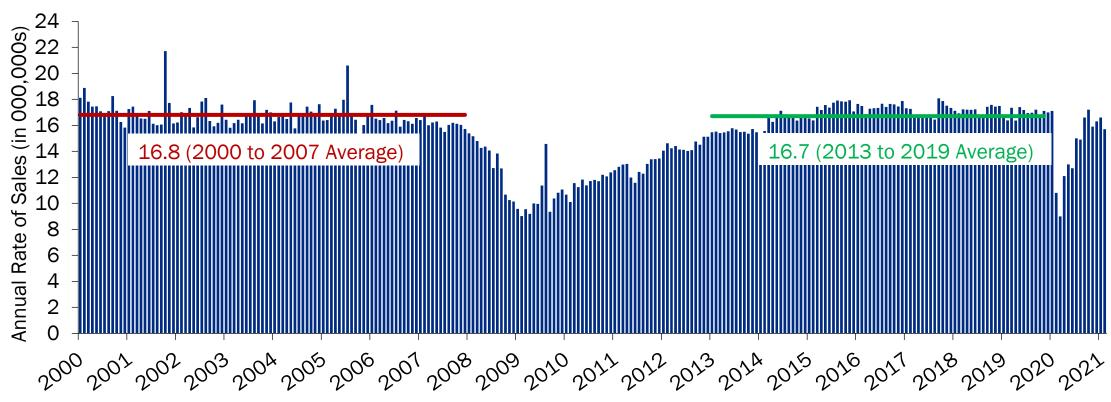






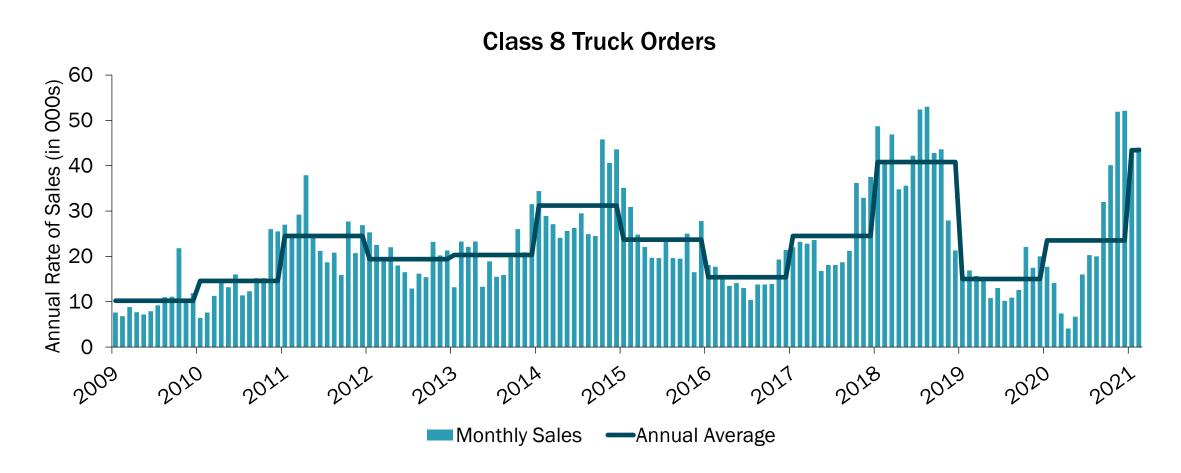
Light vehicle sales are doing relatively well, but will supply chain issues and affordability affect supply and demand?

Annualized Rate of U.S. Light Vehicle Sales (In Millions)





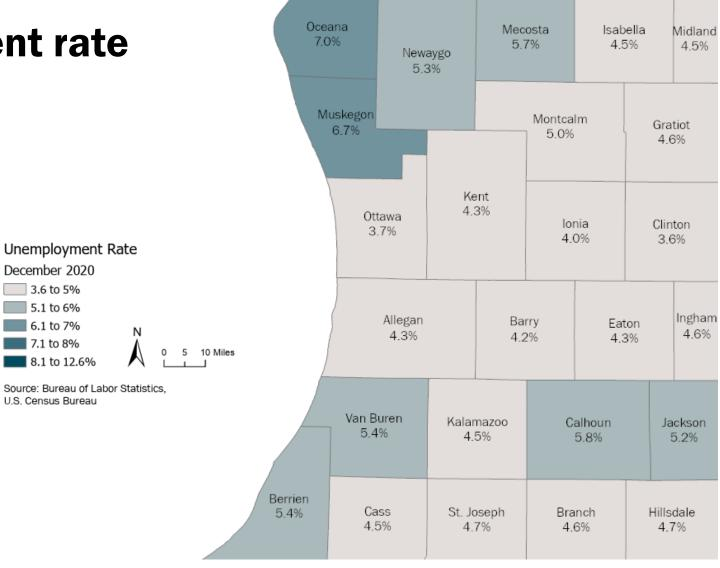
Class 8 Truck Orders reach highest level since 2019





Michigan unemployment rate

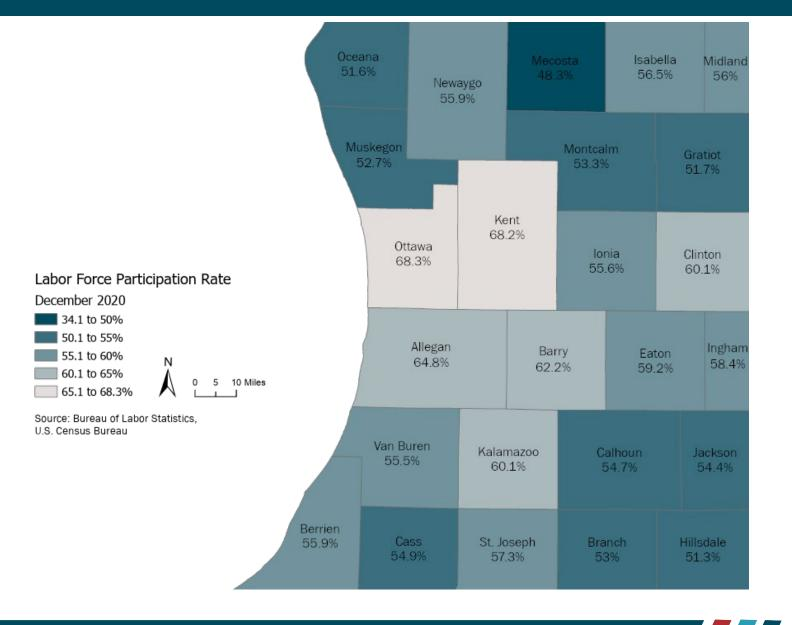
In December 2020,
Michigan's
unemployment rate was
at 7.5% and the United
States was at 6.7%.





Michigan labor force participation rate

In December 2020,
Michigan's labor force
participation rate was at
59.9% and the United
States was at 61.5%.



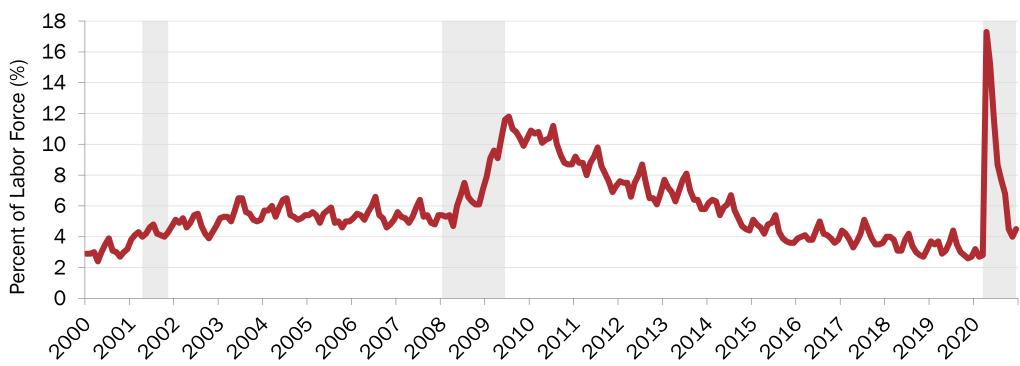


Current Conditions

Kalamazoo County Economy

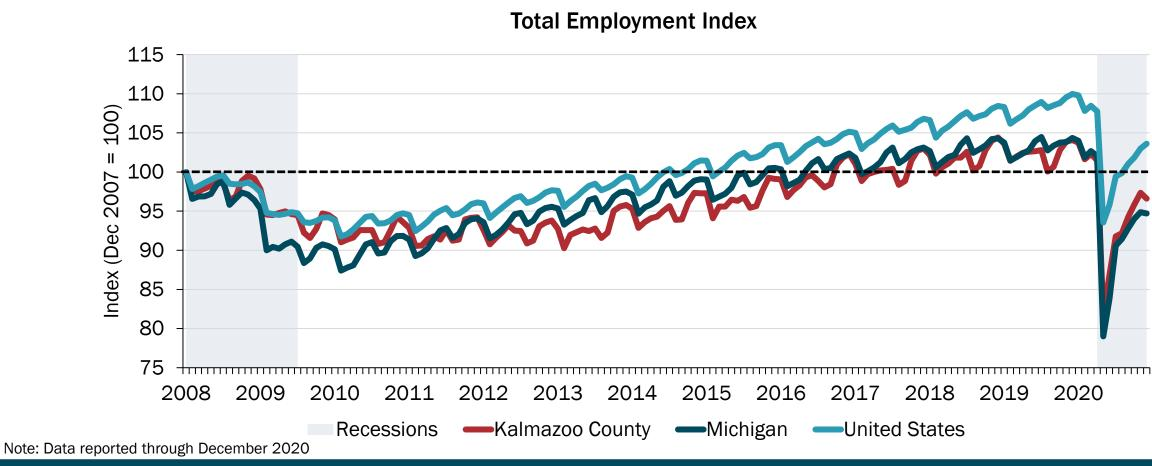
Based on the latest data, the current unemployment rate for the Kalamazoo County was 4.5% in December

Unemployment Rate for Kalamazoo County





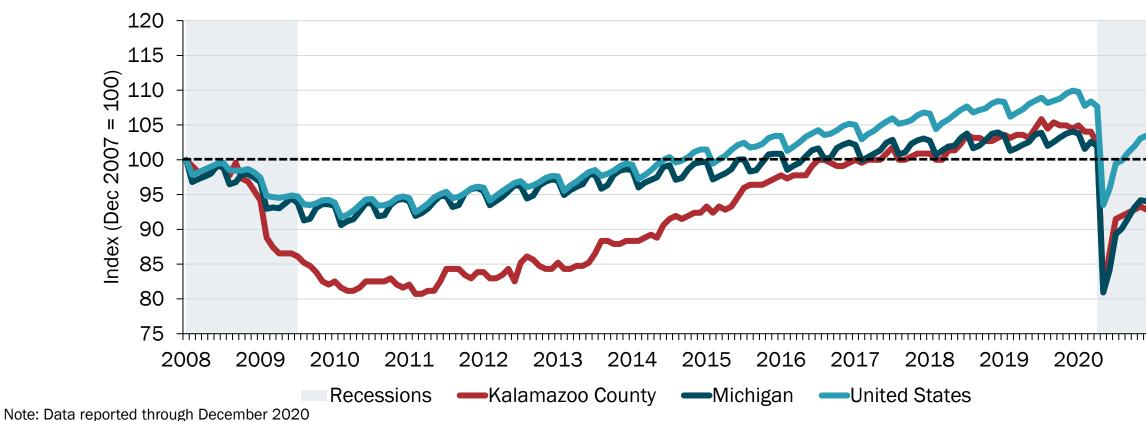
Kalamazoo County continues to recover





Manufacturing employment has not fully rebounded

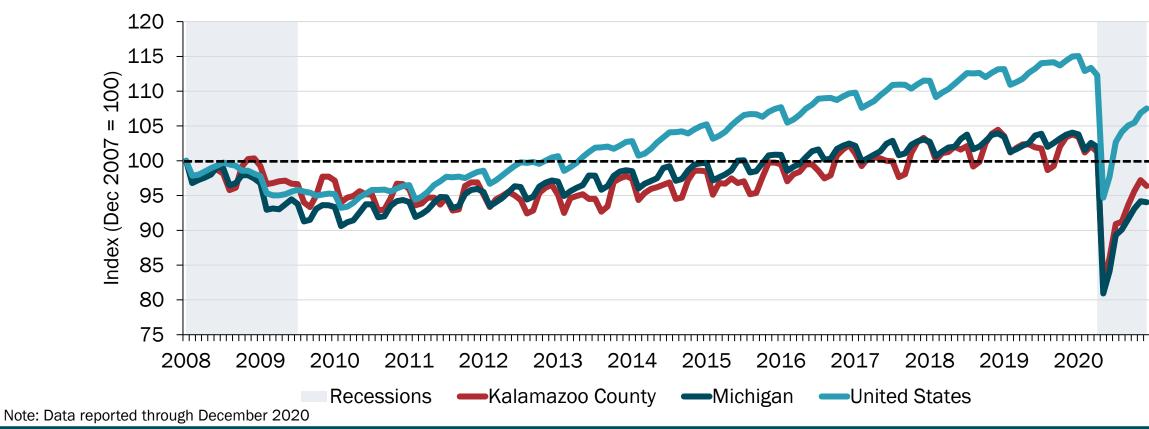






The service sector employment rebound is faster than the state

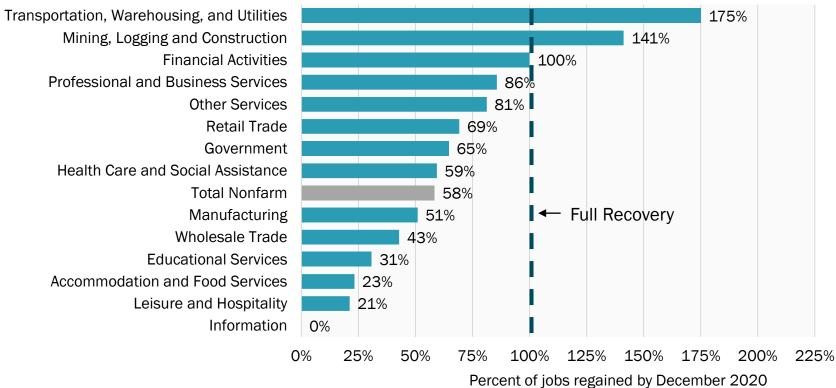
Service Providing Employment Index





Employment recovery

Percent of Jobs Regained* by December 2020 Following Employment **Declines Beginning in March in Kalamazoo by Major Sector**



*Data not seasonally adjusted



REMI Forecasts

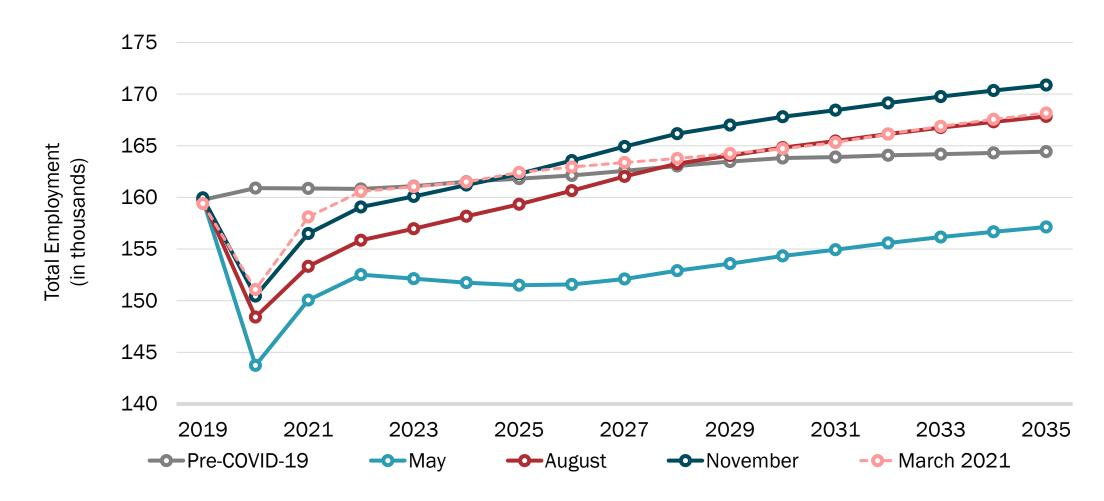
Kalamazoo County

Methodology

- Upjohn uses a REMI model (www.REMI.com)
 - To estimate economic impacts from projects and events
 - Forecast national and regional changes in trends
- As new forecasts were produced the latest REMI model was updated
 - National forecast is updated
 - Regional forecasts are updated
 - Forecasts come from:
 - Research Seminar in Quantitative Economics at U of M
 - Congressional Budget Office (CBO)



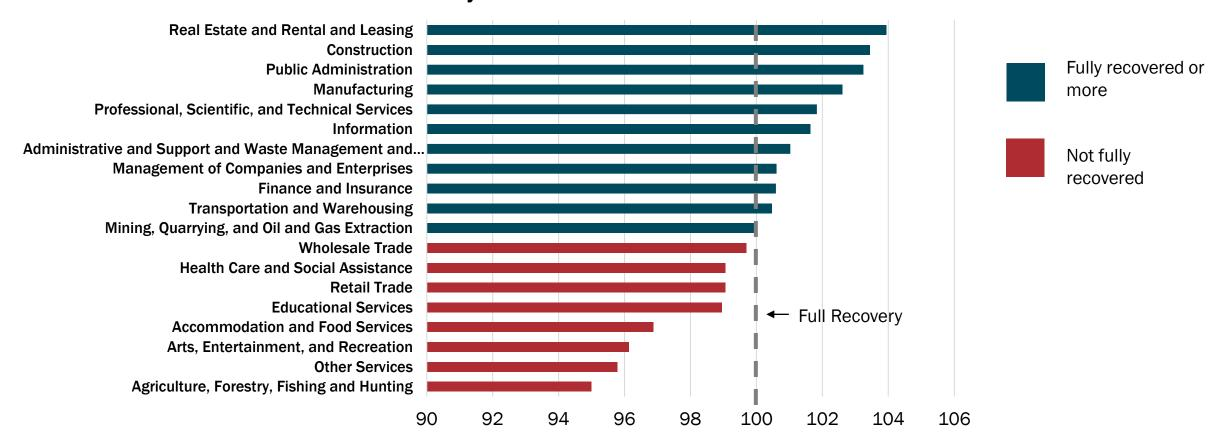
Forecast for total employment for Kalamazoo





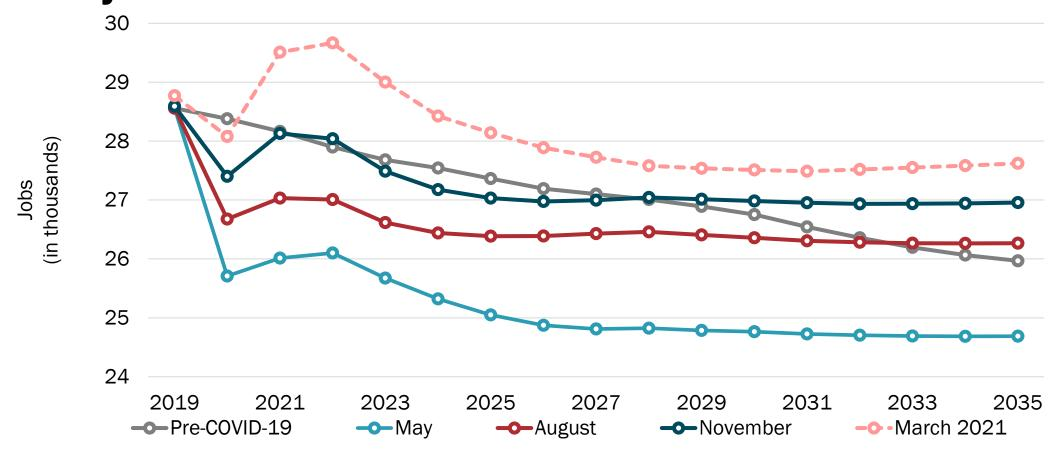
Industry recovery forecast

Projected Recovery of Industry Sectors in Kalamazoo County by 2025



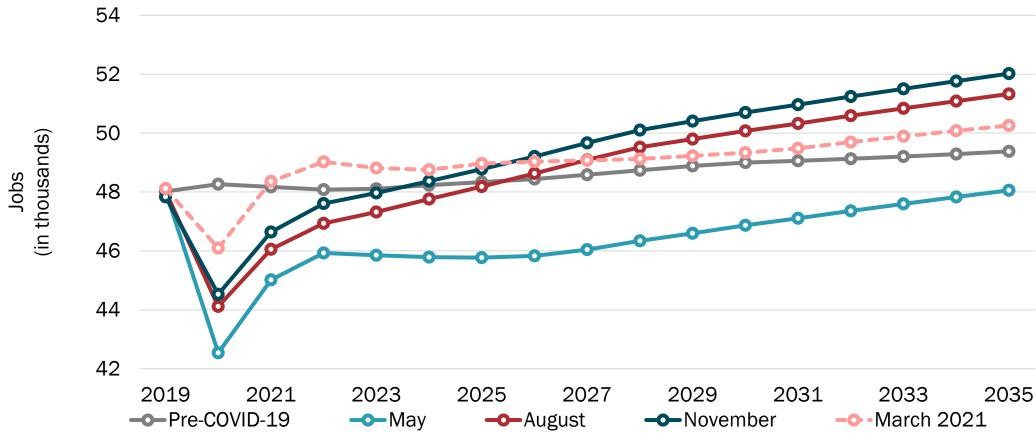


Forecast for goods producing employment for Kalamazoo County





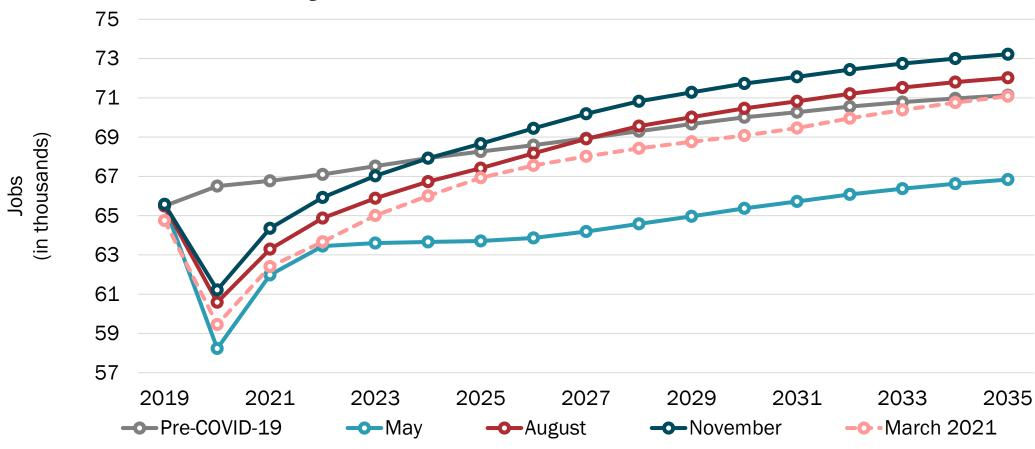
Forecast for business services* employment for Kalamazoo County



^{*}Includes: Wholesale Trade; Transportation & Warehousing; Information, Finance, & Real Estate; Professional, Scientific, & Business Services; Management of Companies & Enterprises; Administrative, Support, Waste Management & Remediation Services



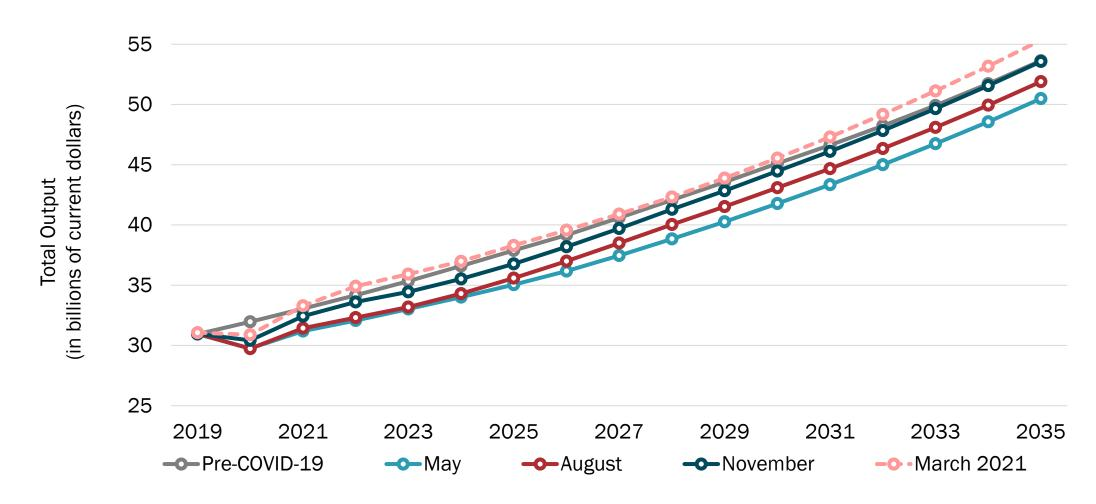
Forecast for personal services* employment for Kalamazoo County



^{*}Includes: Retail Trade, Education & Health Services, Leisure & Hospitality, Other Services (excluding Public Administration).



Forecast for total output for Kalamazoo County





Moving Forward

Considerations for the Future of the Economy: Macro

- The shape of the recovery curve?
- Will temporary closures become permanent?
- Supply versus demand?
 - SME's
- What will be the impact of:
 - The new strain?
 - Vaccines?
- What will be the impact from the new administration?
 - Tax policy
 - Trade policy
 - Stimulus policy



Considerations for the Future of the Economy: Regional

- Is reshoring real?
 - Supply chain issues
 - Available buildings and sites
- How will technology impact employment?
- When and will people go back to work?
 - What will the new Administration do about UI benefits?
 - Fear of contracting COVID-19?
 - Barriers, notably childcare and school openings, in returning?
- Other state and regional administrative decisions
 - Openings/closings
 - Vaccine availability and distribution



Questions?

- Kathleen Bolter, PhD
 - Email: bolter@upjohn.org
- Jim Robey, PhD
 - Director, Regional and Economic Planning Services
 - Email: jrobey@upjohn.org
 - Phone: 269-343-5541
 - Twitter: @JimRobey
 - Keep up to date with Regional by signing up for our email list. Send an email to boyle@upjohn.org to register.

